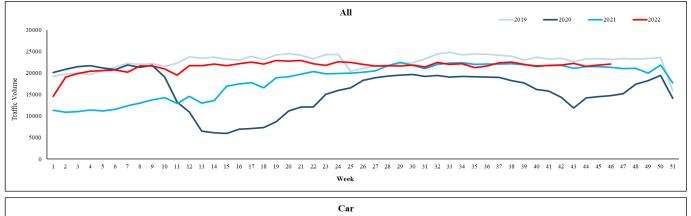
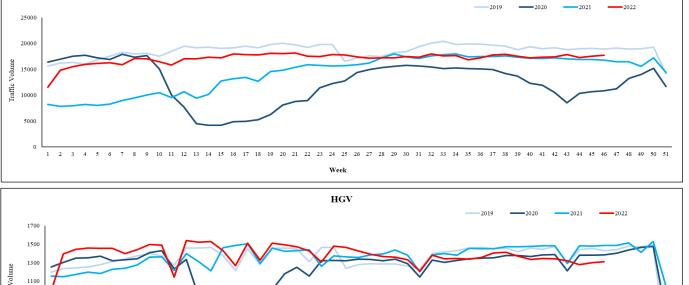
Traffic Dashboard | Comparison 2019 to 2022





Week

raffic

500 300

1 2 3 4 5 6

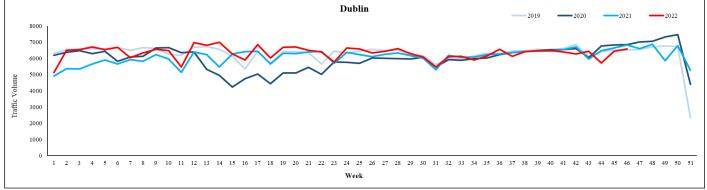
7 8 9 10 11 12 13

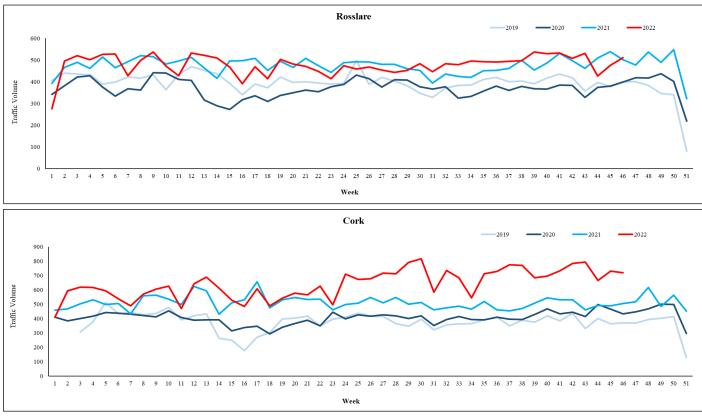
	Last week's average daily traffic volume					
	2022	% change in 2022 relative to				
	2022	2019	2020	2021		
All	22,043	-5%	+49%	+3%		
Car	17,701	-6%	+63%	+5%		
HGV	1,311	-8%	-5%	-12%		

- A temporary data transfer problem resulted in car and HGV data points being estimated since the 26th September 2022.
- These graphs have been prepared using data from all traffic counters installed on the national road network. The 'Traffic Volume' represents the sum of traffic volumes, from all counters, divided by the number of traffic counting sites.
- These graphs represent the average daily traffic volume per week for All traffic (Cars and HGVs) for 2022, 2021, 2020 and 2019.
- Please note that several traffic counters lost traffic count data between June and August 2019. Consequently, the total traffic counts in 2019 are likely to be higher than what is shown on the graphs.
- Daily traffic numbers and trends over the year can be found in the link below (updated daily):

https://www.tii.ie/roads-tolling/operations-and-maintenance/trafficcount-data/covid-traffic-patterns/

HGV Port Dashboard | Comparison 2019 to 2022





	Last week's average daily traffic volume				
	2022	% change in 2022 relative to			
	2022	2019	2020	2021	
Dublin	6,580	+1%	-4%	-4%	
Rosslare	510	+28%	+28%	+2%	
Cork	719	+94%	+66%	+43%	

- These graphs have been prepared using data from the traffic counters at the ports in Dublin, Rosslare and Cork. The graphs represent the average daily traffic volume per week for articulated HGV traffic for 2022, 2021, 2020 and 2019.
- There was a +2% increase in overall articulated HGV flow at the ports last week compared to the previous week.
- The shares between inbound and outbound articulated-HGV flow were nearly equal at the ports in Dublin and Cork.
- At Rosslare Port, the shares between inbound and outbound articulated-HGV traffic were 47% and 53% respectively.